



Optimize the appearance and extend the life of your floors



Use the 3M[™] Resilient Floor Protection System to keep linoleum, vinyl tile, and sheet vinyl floors looking their best with less maintenance and fewer chemicals.*



The difference in protection is visible




Multiple layers of traditional floor finish **Dirty looking and yellowed** Just two coats of Scotchgard™ Resilient Floor Protector Clean looking and brighter



3M[™] Resilient Floor Protection System

Developed by 3M floor care innovators, the 3M[™] Resilient Floor Protection System is scientifically designed to:

- Provide tough, long-lasting protection that stands up to heavy traffic in just two coats
- Improve productivity and reduce operational costs
- Provide an environmentally preferable solution that uses fewer coats and lessons the need for stripping chemicals





Ultimate protection

Scotchgard[™] Resilient Floor Protector is not a floor finish, but a proprietary, low odor, hybrid formulation to protect and enhance your floor's appearance.

- Clean, bright appearance with only two coats
- Non-yellowing when applied as recommended
- High water and salt resistance to help protect your floor in even the most challenging environments
- Develops initial hardness 40% faster than traditional floor finish to reduce risk of early damage
- COF exceeds minimum 0.5 by ASTM D2047





Make stripping a thing of the past

Traditional floor finish can quickly become dull and dirty, requiring regular stripping and refinishing. Just two coats of Scotchgard[™] Resilient Floor Protector provide lasting protection that is twice as resistant to abrasion than traditional floor finish.*

- Helps prevent the need for stripping
- Resists stains, scuffs and black marks
- Helps reduce labor and exposure to potentially hazardous chemicals
- Able to spot repair and self leveling for easy application
- I ow odor





A complete floor care system

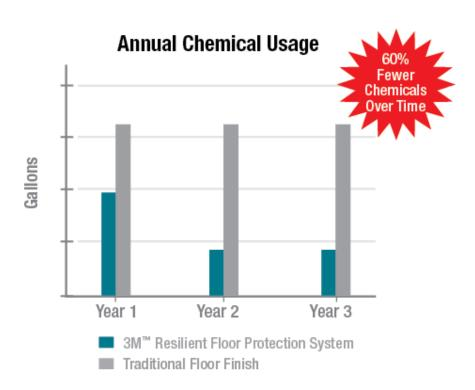
Maintain the beauty of your floors with 3M[™] Neutral Cleaner and occasional burnishing with the long-lasting 3M[™] TopLine Speed Burnish Pad 3200.


- Leave floors bright and clean without soapy residue that can dull floor finish
- Use 3M[™] TopLine Speed Burnish Pad 3200 to produce a brilliant gloss while quickly removing scuffs and black marks





Less maintenance, fewer chemicals







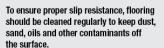
Maintenance key part to any floor care program

Daily Cleaning

STEP 1. Dust mop with 3M™ Easy Trap Duster.



STEP 2. Damp mop or autoscrub with the 3M™ Red Buffer Pad 5100 using 3M™ Neutral Cleaner.



DO NOT use acidic cleaners, cleaners that contain citrus (d-limonene), 2-butoxyethanol (butyl cellosolve), amine based cleaners, isopropyl alcohol, solvent based cleaners, degreasers or non-neutral cleaners.

DO NOT use spray buff products or chemical dust mop treatments.

STEP 3. For a deep cleaning prior to burnishing, the 3M™ TopLine
Autoscrubber Pad
5000 is optimal.



Burnishing & Recoating Schedule*



Recoat floors using one coat of Scotchgard™ Resilient Floor Protector.



Low Traffic Areas

1-2x month

Medium Traffic Areas

4-5x month High Traffic Areas

3-4x week

1-2x year 2-3x year 3+x year

Fewer chemicals when compared to traditional floor finishes and typical floor maintenance operations.

*Minimum recommendation for optimum appearance.

Ouestions?

For more information on periodic maintenance, including repairs for etch damage or excessive wear, please refer to additional technical files.

For Technical Support please call 1.800.626.8578



Experts in floor care

3M scientists have spent time in test environments formulating and validating the performance properties of the 3M[™] Resilient Floor Protection System.

- 3M products are backed by more than five decades of experience in floor protection and maintenance
- 3M has full lines of floor pads, chemicals, coatings and cleaning tools for all of your floor care needs





Let the system speak for itself

Order now or schedule a demo today! www.3MFloorProtection.com



